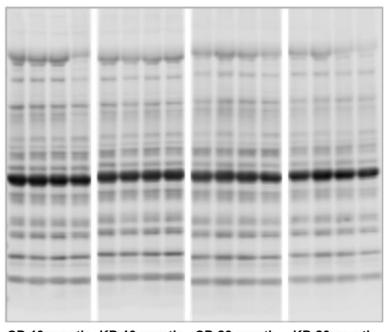
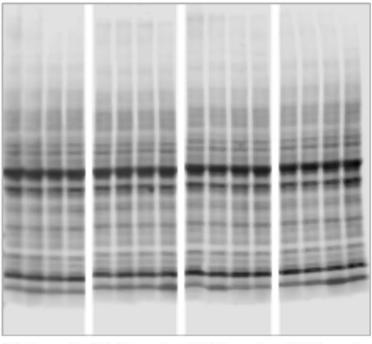
## **SUPPLEMENTARY FIGURES**



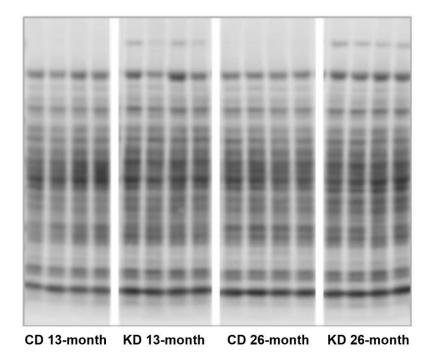
CD 13-month KD 13-month CD 26-month KD 26-month

Supplementary Figure 1. Total protein normalization for western blot analysis of hindlimb muscle.

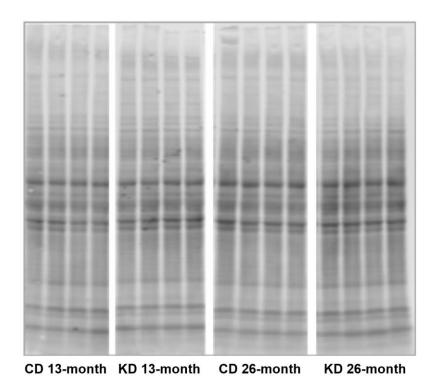


CD 13-month KD 13-month CD 26-month KD 26-month

Supplementary Figure 2. Total protein normalization for western blot analysis of brain.



Supplementary Figure 3. Total protein normalization for western blot analysis of liver.



Supplementary Figure 4. Total protein normalization for western blot analysis of kidney.